

Romanian Electronic Communications Market in the context of the Economic Downturn

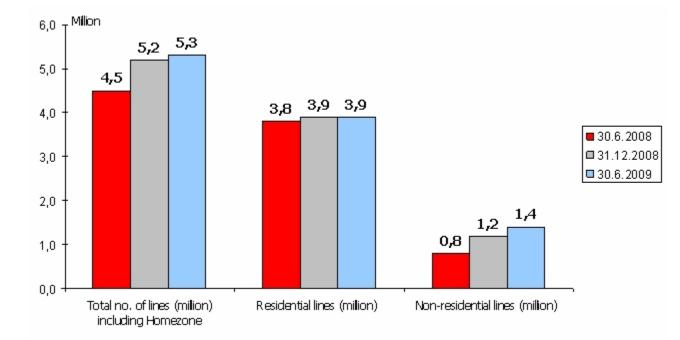
Cătălin MARINESCU President

Global Forum 2009 Bucharest, October 19, 2009

www.ancom.org.ro

Fixed Telephony Penetration Up, Voice Traffic Down





Penetration rate UP

per 100 inhabitants – **24.7%** (+3.6% compared to 30.06.2008) per 100 households – **54.6%** (+3.1% compared to 30.06.2008)

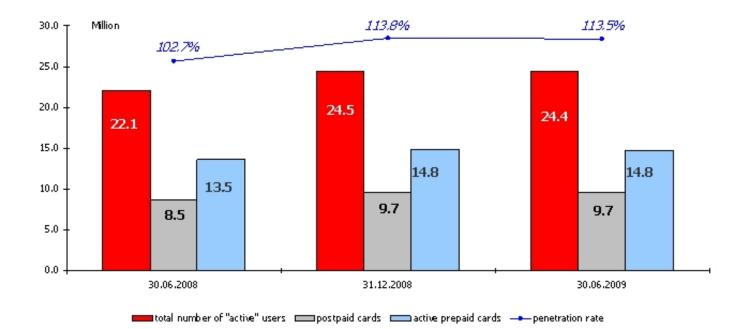
Voice traffic DOWN

by 16% (compared to the same period of 2008)

www.ancom.org.ro

* 30.06.2009 - preliminary data

Mobile Telephony Number of Users Steady, Voice Traffic Significantly U



Penetration - STAGNATION The total number of users remained about the same after the first 6 months of 2009.

Voice traffic UP

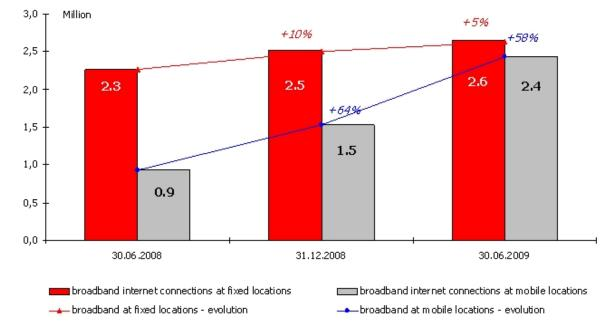
19.5 billion minutes (+34% compared to the same period of 2008)

www.ancom.org.ro

* 30.06.2009 - preliminary data

Broadband Internet Access Penetration Increases





Broadband internet connections at fixed locations:

12.3% (+1.8% compared to Mid-2008) penetration rate per 100 inhabitants

32.1% (+5.1% compared to Mid-2008) penetration rate per 100 households

Broadband internet ACTIVE connections at mobile locations (by EDGE, CDMA, 3G, EV-DO): **11.3%** (+7.0% compared to Mid-2008) penetration rate per 100 inhabitants Includes connections via mobile handsets, modems/cards/keys

www.ancom.org.ro

Key Determinants

- Higher Competition
- Adaptable and dynamic business plans
- Innovation
- Flexible, attractive offers
- Lower, affordable prices and last, but not least
- Lower Termination Rates, which enable attractive off-net offers
- Portability
- ⇒ Same client base, higher consumption, lower prices

Thank you for your attention.

catalin.marinescu@ancom.org.ro

www.ancom.org.ro